EcoSlimLamp LED



PRODUCT FEATURES

- Seamless Illumination
- Spot Free Lens
- Line Voltage Integral Driver
- Even Illumination on Surfaces
- Easy Plug-and-Play Installation
- AC Power Driver Built In
- Round Opal Diffuser
- Quick Ship Available

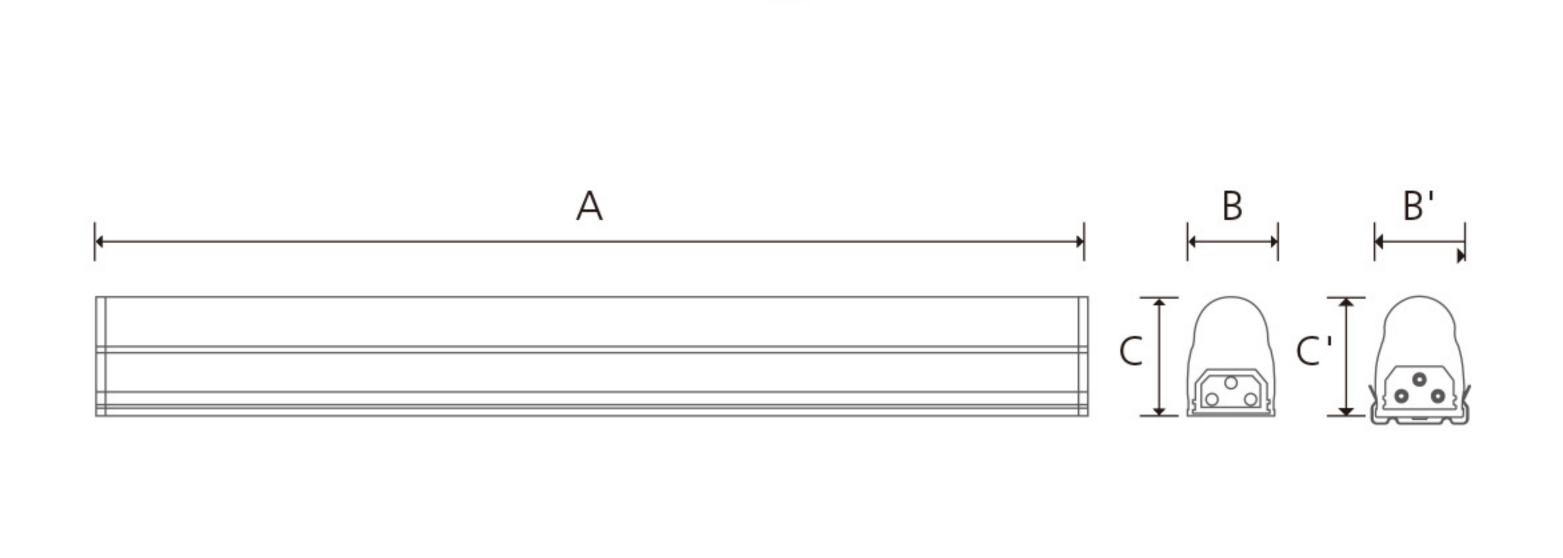
PRODUCT SPECIFICATIONS

- Voltage: AC 120V
- Operating Temperature: 32-113º(0-45ºC)
- Lamp Life: 50,000 hrs L70
- Available Color: 2700K, 3000K, 3500K, 4000K, (6000K for option)
- CRI/Ra >85
- Energy Efficiency: 75 lm/W 5W/ft -375lm/ft
- Product is approved for Closet/Storage space installation per NEC410.16 (A) (3) and NEC410.16 (C)(5) per NRTL certification
- Degree of protection IP20 Beam Angle: 170º
- Finish: White
- 5 year Warranty

* Pending factory availability

DIMENSIONS

Model Number	Voltage Input (V)	Power Input (W)	A inches (mm)	B inches (mm)	C inches (mm)	B' inches (mm)	C' inches (mm)
ELS5 (Color)K-120V	AC 120	5	12.5" (319)	.95" (24.3)	1.29" (32.7)	1.06" (27)	1.4" (35.5)
ELS10 (Color)K-120V	AC 120	10	22.8" (580)	.95" (24.3)	1.29" (32.7)	1.06" (27)	1.4" (35.5)
ELS15 (Color)K-120V	AC 120	15	34.65" (880)	.95" (24.3)	1.29" (32.7)	1.06" (27)	1.4" (35.5)
ELS20 (Color)K-120V	AC 120	20	46.45" (1180)	.95" (24.3)	1.29" (32.7)	1.06" (27)	1.4" (35.5)



SPECIFICATION DIAGRAM


Power Options

Option 1 - Cord & Plug



Power Cord with Plug
TUNPC120/XL

Option 2 - Hardwire

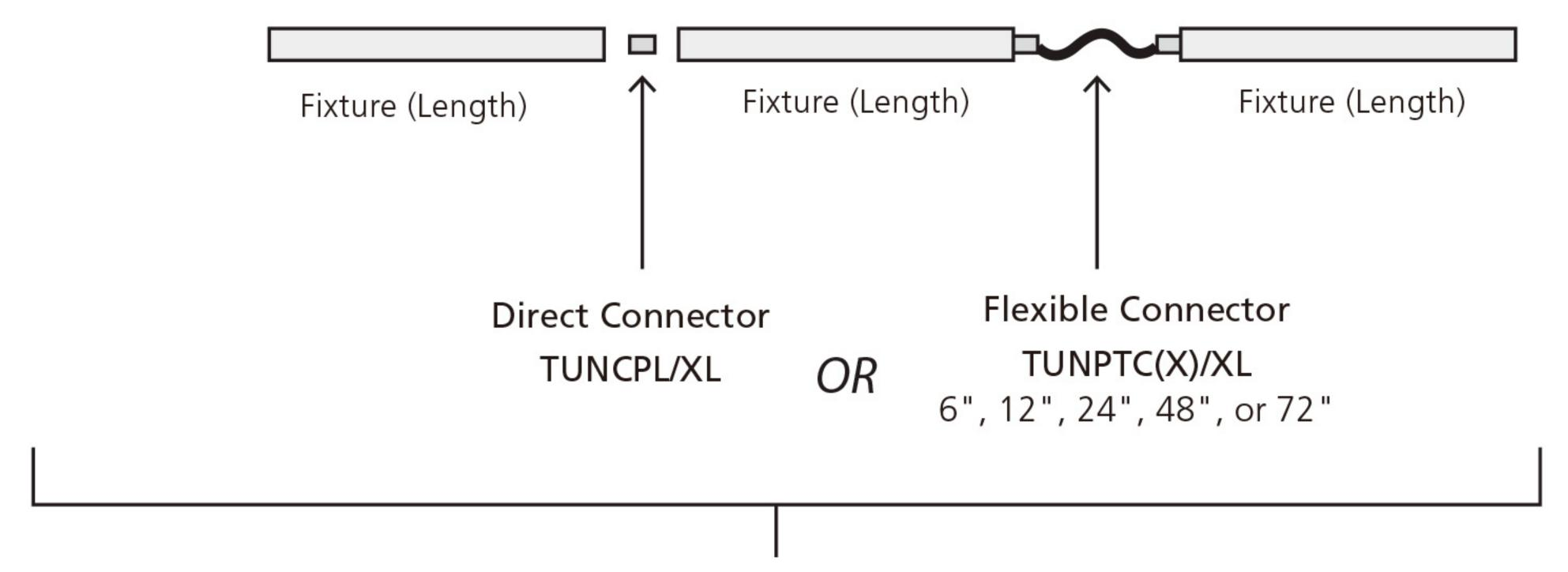


Hardwire Box

MHWB-ESL

Interface Cable

Fixture Connector Options

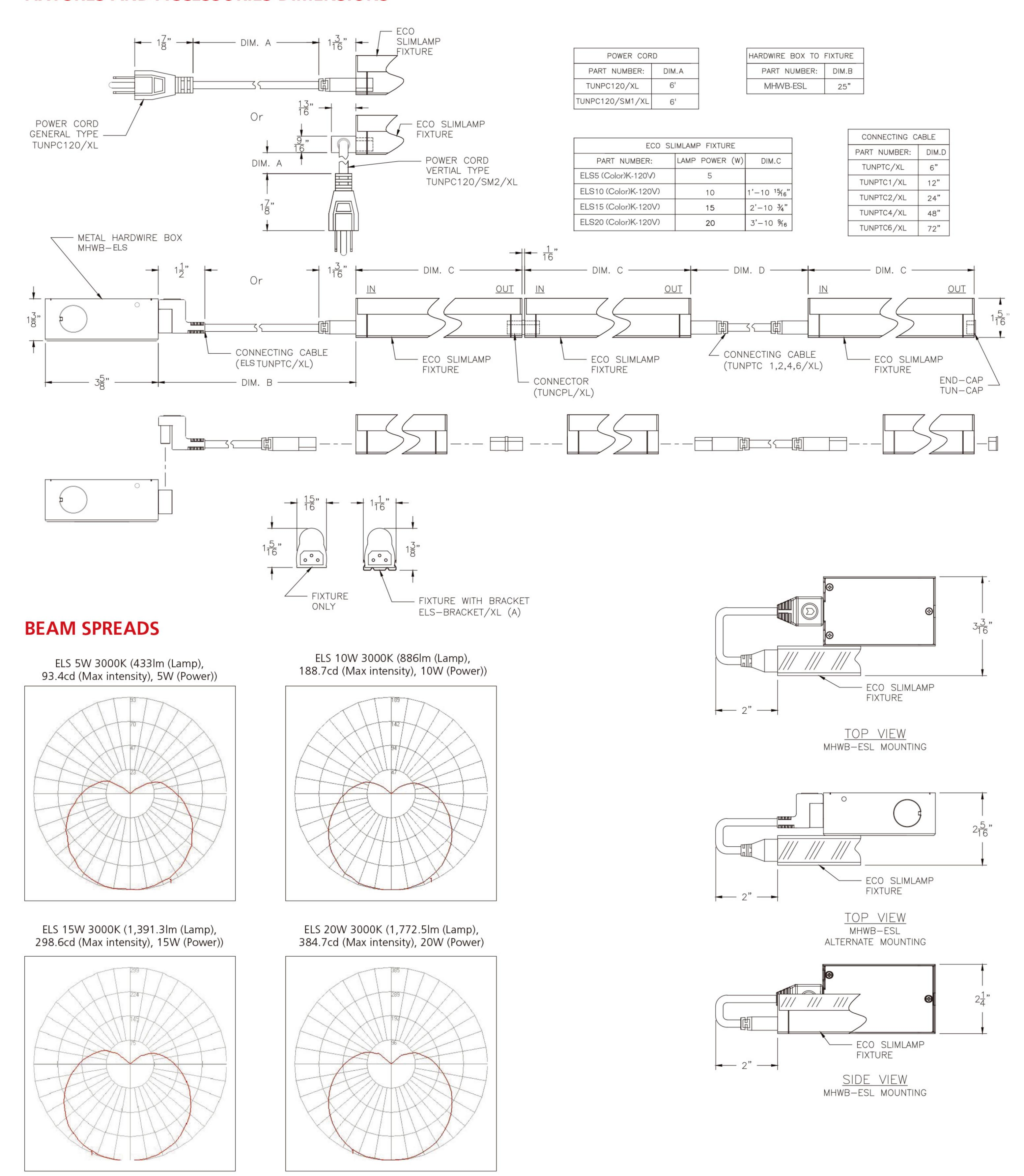


400 WATT MAX LOAD PER POWER CORD OR HARDWIRE BOX(NON-DIMMING)

LED: **400W**

EcoSlimLamp LED

FIXTURES AND ACCESSORIES DIMENSIONS





EcoSlimLamp LED

COMPONENTS



Fixture

- ____ ELS5 (color)K-120V ____ ELS10 (color)K-120V
- ____ ELS15 (color)K-120V
- ____ ELS20 (color)K-120V




Jumper Cables


- TUNPTC/XL (6") TUNPTC1/XL (1')
- TUNPTC2/XL (2')
- TUNPTC4/XL (4')
- TUNPTC6/XL (6')



Connector


____TUNC PL/XL





Power Cord (6')

____TUNPC120/XL



Interface Cables


- ESLTUNPTC/XL (6")
- ESLTUNPTC 1/XL (1')
- ESLTUNPTC2/XL (2') ESLTUNPTC4/XL (4')
- ESLTUNPTC6/XL (6')



End Cap

____TUN-CAP

Included with fixture




Power Cord (6')

TUNPC120/SM2/XL



Hard Wire Box

____ MHWB-ESL



Mounting Brackets

ELS-BRACKET1

Included with fixture

SPECIFICATION GUIDE: NOT TO BE USED FOR ORDERING. The Specification Guide is intended solely to ensure that all options are considered.

