FEELUX





PRODUCT FEATURES

- Integral AC Driver
- Line Voltage ELV Dimming
- (Contact Feelux Lighting for approved dimmers) • Spot Free Illumination
- Easy Installation
- Round Milky Diffuser
- Dims to 5% with approved dimmers



PRODUCT SPECIFICATIONS

- Frequency Range: 50/60Hz
- Voltage: AC 120V
- Operating Temperature: 32-113°F (0-45°C)
- Lamp Life: 40,000hr/70%
- Energy Efficiency: 80lm/W 5.1W/ft 407lm/ft
- Available Color: *2200K, 2700K, 3000K, 3500K, 4000K
- CRI/Ra > 90
- Max. connection (Dimming): 300 Watts of LEDBar with a total run length not to exceed 70ft, including fixtures, cord and cables.

Min. 5/16

*Subject to availability

Min. 2 5/16"

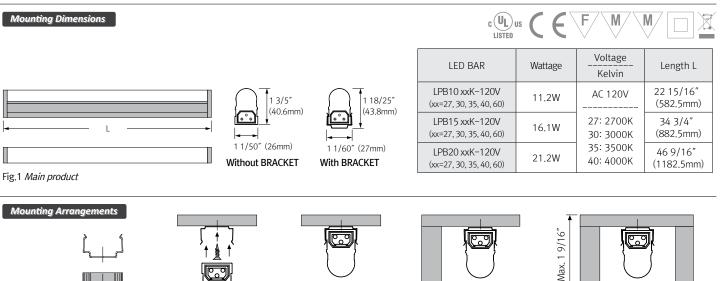
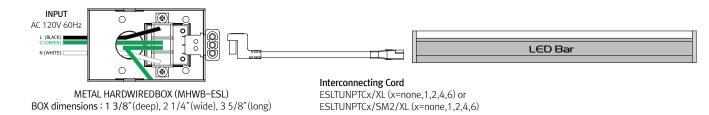


Fig.2 Mounting

Installer Instructions for Hardwirebox

MESL-BRACKTET

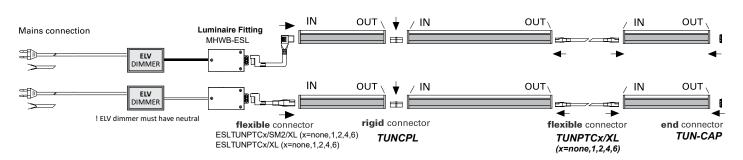
- Step1. Select one of the 1/2" Knockouts that will be used for wiring the box and snap it out with a flat head sctewdriver.
- Step2. Remove the three screws from the top of the box and over the top off. Select an appropriate bushing for the type of 1/2" trade conduit or wiring that will be used.
 - Install the bushing in the knockout selected.
- Step3. Mount the box with appropriate screws or fasteners to the mounting surface using the four counter sunk holes in the bottom.
- Step4. Connect the conduit to bushing if conduct was used. Replace the box top and wecure with the three screws.
- Step5. Connect the first LED Bar luminaire to the connector on the box with one of the interconnecting cords.



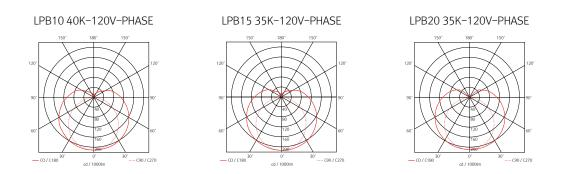
FEELUX

LED Bar


CONECTION



BEAM SPREADS



COMPONENTS



ESLTUNPTC6/XL(6')